		CLASS -1 SUBJECT :- ENGLISH TOPICS -> 1) FORMATION (Aa To Zz) 2) Lesson -1 Tuki's Pot of Alphabet SUB TOPICS-> 1) New Words 2)Reading 3)Book exercise 4)Word Meaning 5)Make Sentences 6)Rhyming words 7)Jumbled Words 8) Q/Ans	
Week #1	Tool Of Learning	Daywise Assigned Task	Duration
April 9,2020		Task 1: Watch the video to understand the correct formation of all the alphabet Video: https://youtu.be/MHzKAF7ttwA Task :2 Recall the video and by looking at the formation given below . Write the formations in your notebook Aa Bb & Dd le Hb li Hb Mm Nn Oo Pf. Qq Rn & He Uu Vv Ww Xa Yy 33	Task 1: 9 min 36 sec (Recommended for watching twice a day) Task :2 20 mins
April 10,2020		Task 1: Recapitulate the formations done yesterday and rewrite the same in your note book Write the formations in your notebook	Task 1: 20 mins

Task:1 Learn and write the word meaning in your notebook 1. enjoy - to have fun April 14,2020 videos/Textbook 2. reopen - opens again	Task 1: 5 mins
Task 1: Read the lesson twice Task 2: Do the book exercise given at the back of the lesson from the scanned page of the book in your notebook Q. A,B,C,D,E Word Fun -> A,B Fun With Shapes -> A, B Task :3 Match the answers with the answer key provided	Task 1: 20 mins Task 2: 30 mins Task 3: 5 mins
Task 1: Lesson -1 Tuki's Pot of Alphabet Read the story properly from the scanned pages (2 times) Task 2: Now write the following new words in your notebook NEW WORDs 1. reopen 2.friends 3.cannot 4.letters 5.worry 6.found 7.happened 8.teacher 9.playground 10.alphabet Task:3 Learn the new words	

ril 15, 2020	Task: 1 Watch the videos to understand the use of 'a and 'an' with consonants and vowels Video: http://youtu.be/BRZajMzxjeY https://youtu.be/54evC5ZupQg Task 2: Now try to solve Assignment - 1,2,3 from the scanned pages of assignment book in your notebook Task 3: Match the anwser with answer key provided	Task 1: 20 mins Task 2: 30 mins Task 3: 5 mins
April 16, 2020	Task 1: Learn and write the Make sentences in your notebook 1. Children - the <u>Children</u> are playing in the park. 2.found - Tuki <u>Found</u> the pot. 3. cannot - I <u>cannot</u> find my shoes. 4.friends - I play cricket with my <u>friends.</u> 5. school - My <u>school</u> is very big.	Task 1: 20 mins

April 17,2020	Task 1: Learn and write the rhyming words and jumbled words in your notebook RHYMING WORDS: 1. pot - got 2. sad - bad 3. look - book 4. play - clay 5. find - mind JUMBLED WORDS: 1. reopnes - reopen 2. rettles - letters 3. qwrry - worry 4. oolk - look 5. csoohl - school And	Task 1: 20 mins Took Doo Doo Alignment 3 A, An Alignment 3 A An Alignment 4 A An Alignme
---------------	---	--

Se child				
	TOPICS -	1) desson 2) desson	LLASS- 1 I WEEK PLANNING SUBJECT: E-V-S- [2020-2021] 1 (About Me) 2 (My Body) Introduction 9 like 9 rords xervise	PNO-1
	WEEK 1	TOOL OF LEARNING	DAYWISE ASSIGNED TASK	DURATION
			APRIL 9'2020 (THURSDAY) LESSON-1 (ABOUT ME) TASK 1: Watch the video carefully to understand and know about how to introduce oneself. VIDEO: https://www.youtube.com/natch?v=2r00 GUSajco&feature=youtu.be TASK 2: Recall the video and fill the 'belf Introduction' (Page No-138 2 139) of Luon-1 from the vattached scanned pages of the itextbook.	4 minutes (Watch twice)

			2.No-2
		drage No.	
JEEK J	TOOL OF LEARNING	DAYWISE ASSIGNED TASK	DURATION
		APRIL 10'2020 (FRIDAY)	
		TASKI- Recapitulate the 'self Introduction' done justiceday and rewrite the same un your notebook	20 minutes
		TASK2. Do the 'Things I like of Luson-1 (About Me) (P.No-140) from the scanned fagus of the textbook.	10 minutes
		APRIL 11'2020 (SATURDAY)	
		TASK 1: Recall the video on self Introduction	
		Now, try to solve Assignment - 1 from the scanned pages of assignment	
E-		book in your notebook	30 minutes
		TASK2: Match the answers with the	- \ 4.
77.5		answer key provided.	5 minutes
		APRIL 12'2020 (SUNDAY)	
		The second secon	

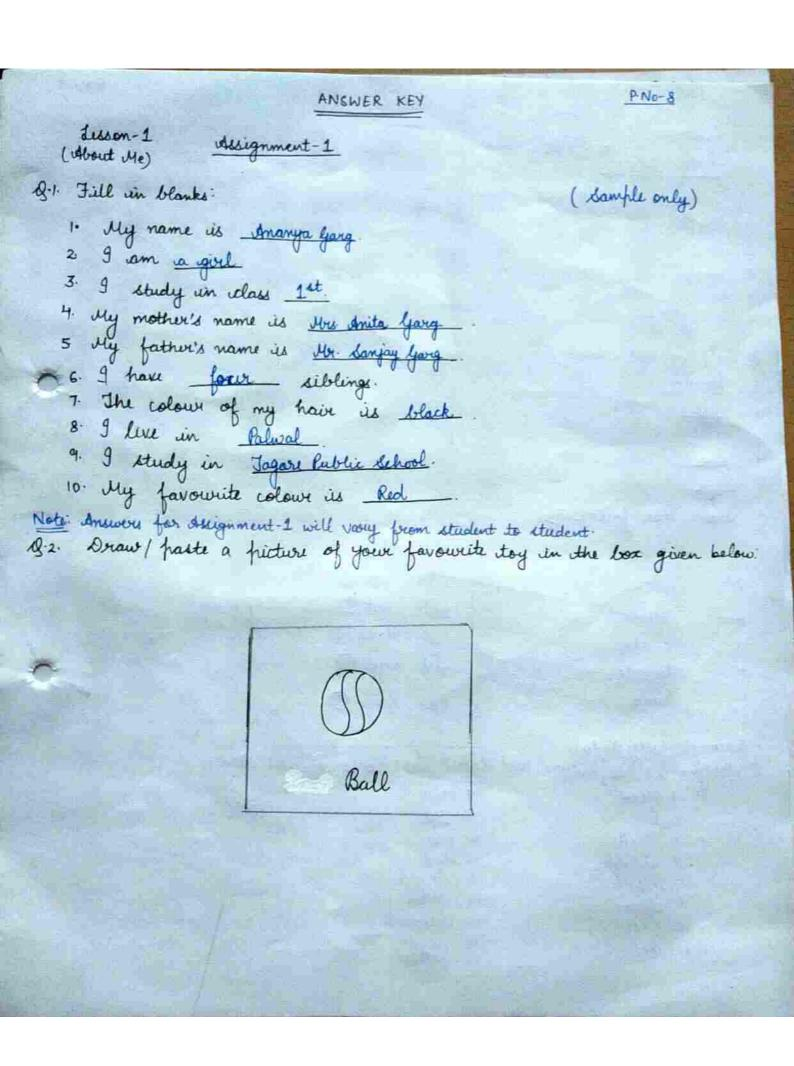
			AGENOIS
WEEK I	TOOL OF	DAYWISE ASSIGNED	DURATION
MEER	LEARNING	TASK	2000 THOIS
		APRIL 13' 2020 (MONDAY)	
		TASK 1: Lesson-2 (My Body)	
		Watch the video 1 earefully its	
		understand about the different	
		parts of our body	-
		Video 1:	3 minutes
		http://youtu.be/_9ugagayors	(Watch twice)
		TASK2:	1
		Watch the video 2 carefully to	
		know about our five sense organs	
		and other functions.	
		Video 2:	
		https://youtube/CyFBZwcdW8U	3 minutes
			(tulitate)
			twice)
		APRIL 14'2020 (TUESDAY)	
المتعدد			
		7ASK1: Read the Lesson-2 (My Body)	
		properly from the scanned pages	_
		of the textbook (2 times)	20 minut
		TASKZ: Now, write the following	PA.
		new words in your notebook.	

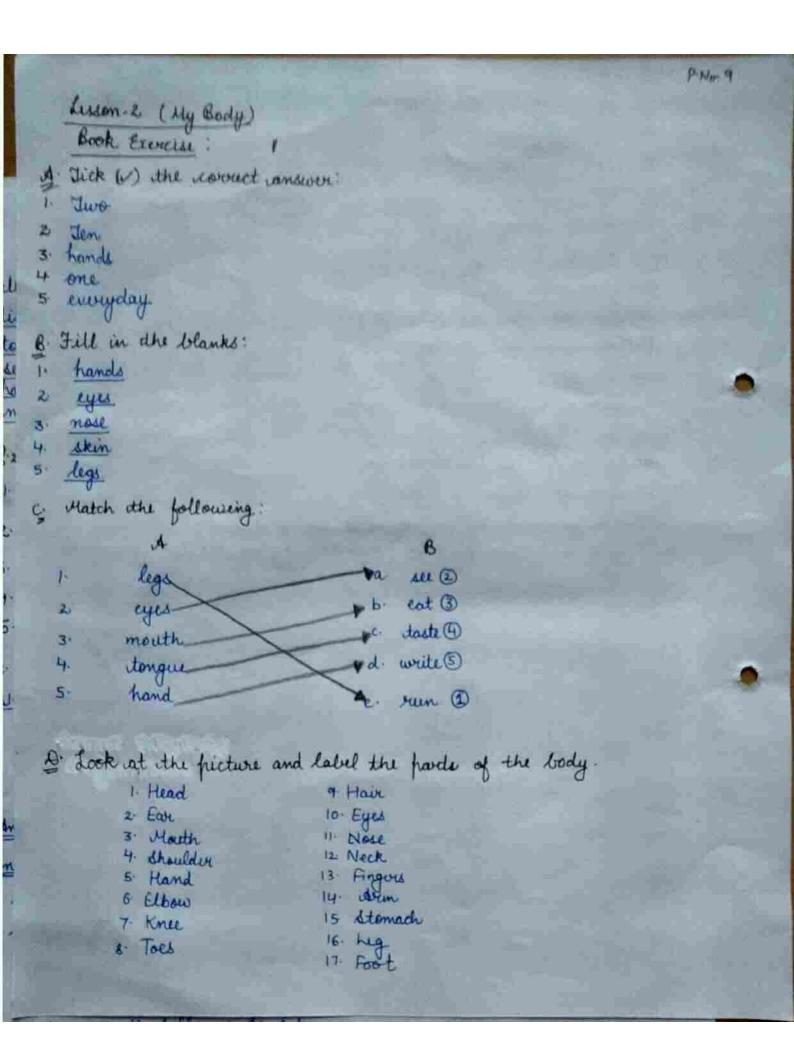
			PAGG No. 4
WEEK 1	TOOL OF	7 Tolly NED	DURATION
		NEW WORDS:	
		2 Elbow 3 Eyes	
0		4. Neck 5. Nose	
		6. Stomach 7. Skin	
		8. Sense organ 9. Mouth	
		10 Jost	20 minutes
		TASK3: Leaven the new words	20 minutes
		APRIL 15'2020 (WEDNESDAY)	
		TASK1: Read the Lesson-2 (My body) twice	20 minutes.
		Jo the book exercise given at the back	
		of the cossess the control	
		of the book in your notebook. Answer Jime & - Jick (v) the convect vancour. B- Fill in the blanks. G Match the following. D- book at the picture and label the	30 minutes - clody frants

			PAGE NO-5
		Phys Tick	
NEEKI	JOOL OF LEARNING	DAYWISE ASSIGNED DASK	DURATION
		TASK3:	
		Match the conswers with the conswer	
		key provided	
44		1 10 la resoluti	5 minutes
		APRIL 16'2020 (THURSDAY)	
		TASK 1: Leaven and write the glone	
- 10		(Q-1,2) of fever-2 1.11. (P-1.)	1111
,		(Q-1,2) of Lesson-2 (My Body) in your	
		14-0-000	
ACCT .		Anima the Latter of the same	
-		of write down the names of six	
		land land	
		body farts.	
		Ansi-(1) Head	
TILE.	THE	(2) Mouth	
		(3) dege	
		(4) Hands	
		(5) Earl	
	TO THE	(6) Foot	
100			
		B2 Name the five sense organs and	
		write itheir functions	
1	The state of the state of	Anszer Eyes - Eyes helps us to see.	
20.0		2) Ears - Ears helps us to hear.	
		(3) Jongue Jongue helps us to itaste.	
Name of the last		(1) skin - skin helps us to feel.	30 minu
LIES IN	A Company of	(5) Nose - Nose helps us to smell.	

Name of Street			PAGE No.6
		e man more	
MEKI	TOOL OF	DAYWISE ASSIGNED	DURATION
	LEARNING	TASK	
		APRIL 17'2020 (FRIDAY)	
		TASK 1: Write and learn the glans	
		(Q3) of Lesson-2 (My Body) in	1
		your notebook	
		& Draw 5 sense organs and write	
		B.3. Draw 5 sense organs and write	-
		the names.	
	The second	Ans3.	
		Mandaladad Mandaladad	
		1. Eyes	
-	- The state of the	None None	
		2:	No.
100			1
		3. For	
-		3 Ear	
-			
	1		
	The state of the s		
		4. Us Jongue	
	1		
		0.000	1
		5 VVV - Skin	40 minute
	Total Control		THE RESERVE
	and the second		

Sales W			PAGSNo-7
		drois %s. Slate	T. Tac
WEEK!	TOOL OF LEARNING	DAYWISE ASSIGNED TASK	DURATION
		Maske: Do fractice of diagrams	30 minutes
		APRIL 18' 2020 (SATURDAY) TASK 1: Watch the video 1 and video 2 of Luson-2 (My body) again to rucapitulate the lesson.	6 minutes
		TASK2: Now, dry to solve Assignment-2 from the scanned pages of assignment book in your notebook	45 minutes
		TASK3: Match the answers with the answer key provided	5 minutes
		APRIL 19'2020 (SUNDAY)	0
100			





```
Lesson-2
My Body
Assignment-2
```

&t. Fill in the blanks:

- 1. idifferent
- 2 itonque
- 3 sense
- 4 hands

B.2 Fill in the missing letters:

- 1 stomach
- 2. fingers
- 3. elbew
- 4 chest
- 5. head

B.3: Answer the following questions:

and a) Eyes- ito see


- b) Ears to hear
- c) Nose- to smell
- d) Jongue ito itaste
- e) skin ito feel

Ansz we have ten fingers in own hands

Ans 3 skin helps us to feel.

By write down the functions of the following body parts

- 1. hands- Hands helps us to hold the things.
- 2. legs degs helps us to more
- 3 cars Ears help us to hear.
- 4. mouth Mouth helps us to eat.



		CLASS 1	
		SUBJECT - MATHEMATICS	
WEEK #1	TOOL OF LEARNING	DAYWISE ASSIGNED TASK	PRESCRIBED DURATION
APRIL 9 2020		Topic :- Counting(1 to 50) Task:1 Watch the video and Recall Whatever you learnt before	Task 1: 10 min (Recommended for
		link: https://youtu.be/LvvFW4u8hsQ Task 2: Now write forward counting from 1 to 50	watching twice a day) Task 2: 20 min
AprlL 10 2020		Topic : Backward Counting 50-1	
		Task 1: Recall whatever you saw in the video yesterday Task 2: Watch the video on backward counting from 50 to 1 Link: - https://youtu.be/UGgd9NbaLUo Task 3: Now write the backward counting from 50 to 1	Task 2: 5 min (Recommended for watching twice a day) Task 3: 20 min
April 13 2020		Topic- Table of 2 Task 1: Watch the video and Recall the table of 2 which you had learnt before Link: http://youtu.be/VKJ9cCQgPdc Task 2: Now write the Table of 2	Task 1: 5 min (Recommended for watching twice a day) Task 2: 20 min
April 14 2020	VIDEOS/TEXTBOOK	Chapter - 1 Number Readiness Topics - Count And Match Task:1 Watch the video on explanation of the topic Link: http://youtu.be/rWYpnwDr5Lg Task:2 Recall whatever you saw in the video and match the number of the picturewith the correct number Task:3 Question - Count and Match the following.	Task: 6 min (Recommended for watching twice a day) count and match

April 15 2020	Topic :- Odd One Out Task :1 Task:1 Watch the video on explanation of the topic Link: http://youtu.be/KQKZeMQgCwE Task:2 Recall whatever you saw in the video and now circle the Odd One. Task :3 Question - Circle the ODD One from the following	Task 1: 8 mins Task 2: 10 mins find the odd one out
April 16,2020	chapter -1 Number Readiness Topics :- Comparison .Taller - shorter .Bigger - Smaller .Thicker - Thinner .Heavier - Lighter .Top - bottom .On - under .Inside - outside .Above - Below .Before - After .Between Task 1: watch the video on explanation of the topic and Learn to compare the things Links : http://youtu.be/kUy6wc215WK Task 2: Activity observe your surrounding and notedown the comparison of different object present nesr you	

April 17,2020	Topic - Comparison Task1: Recall whatever you learnt in the video yesterday Task 2: Solve the Question given below The same transmitted by the same	
April 18 , 2020	Task: 1 Now try to solve assignment Q3 Q4 Q5 from the scanned pages of assignment book in your notebook Task: 2 Now match answer with the answer key provided Answer Key Q3-> a-2, b-4, c-1, d-3 Q4 -> 7,8 9, 10 Q5 -> (a) 2 (b) 3 (c) 1 (d) 3	